SONIFEX

3G, HD & SD-SDI Embedders & De-Embedders

Catalogue²⁰¹⁶



3G, HD & SD-SDI Embedders & De-Embedders

Still in the familiar Redbox chassis offering rackmounting as standard and a universal AC power supply, these new video Redboxes use latest technology components to offer embedding and deembedding for analogue and digital audio signals into and out of single link 3G, HD and SD-SDI video signals, respectively. With simple front panel controls, standard BNC connectivity and remote operation on serial and ethernet ports, there are currently 6 products in the range:

- RB-VHDMA8 De-Embedder, 8 Channel Analogue Outputs
- RB-VHEMA8 Embedder, 8 Channel Analogue Inputs
- **RB-VHCMA4** Embedder & De-Embedder, 4 Channel Analogue I/O
- **RB-VHCMD16** Embedder & De-Embedder, 16 Channel Digital I/O
- RB-VHEDD8 3G/HD/SD-SDI De-Embedder, Dolby[®] E Encoder & Re-Embedder
- RB-VHDDD8 3G/HD/SD-SDI De-Embedder Dolby® E & Dolby Digital Decoder & Re-Embedder

Features of the 3G, HD & SD-SDI Embedders & De-Embedders

- Support all standards of single link 3G, HD and SD-SDI.
- Front panel control and remote Ethernet control.
- Two SDI outputs which can be configured independently.
- Input/output audio gain control, depending on unit.
- Analogue and digital audio I/O versions.
- AC power supply.
- 1U rackmount.

Common Specifications

SDI Specification		
SDI Input:	1 x BNC, 3G/HD/SD-SDI	
SDI Outputs:	2 x BNC, 3G/HD/SD-SDI, Re-clocked	
Impedance:	75Ω	
Output Alignment Jitter:	<0.2UI (3G <0.3UI)	
Output Level:	800mV +/- 10%	
Return Loss:	<15dB at 1500MHz	
SDI Supported Standards:	270Mbps, SMPTE-259M-C (SD) 1.485 or 1.4835Gbps, SMPTE-292M (HD) 2.97 or 2.967Gbps, SMPTE-424M (3G)	
Supported Video Formats:	525/59.94 (SMPTE-125M) 625/50 (ITU- R BT.656) 720p/23.98, 24, 25, 29.97, 30, 50, 59.94, 60 (SMPTE-296M) 10351/59.94, 60 (SMPTE-260M) 1080i/50, 59.94, 60 (SMPTE-260M) 1080p/23.98, 24, 25, 50, 59.94, 60 (SMPTE-274M) 1080p5F/23.98, 24, 25, 29.97, 30 (RP-211) 1080i/50 (SMPTE-295M)1080p/50 (SMPTE-295M)	
Video Delay:	SD: 290 pixels / 22 us HD: 570 pixels / 8 us 3G: 570 pixels / 4 us	
Embedded Audio:	48kHz, synchronous SMPTE-272M-ABC SMPTE-299M	
Serial Port:	RS232, 9 way D-type	
Ethernet Port:	10/100Mbps	
Fuse Rating:	Anti-surge fuse 2A 20 x 5mm	
Physical Specificat	ions	
Dimensions (Raw):	48cm (W) x 15.8cm (D*) x 4.2cm (H) (1U) 19" (W) x 6.2" (D*) x 1.7" (H) (1U)	
Dimensions (Boxed):	59cm (W) x 27.5cm (D*) x 11cm (H) 23.2" (W) x 10.8" (D*) x 4.3" (H)	
Weight:	Nett: 1.8kg Gross: 2.3kg Nett: 4.0lb Gross: 5.1lb	
Accessories		
RB-RK3:	1U Rear panel rack kit for large Redboxes	
	oduct is deeper than standard Redboxes	



RB-VHDMA8 3G/HD/SD-SDI De-Embedder, 8 Channel Analogue Output

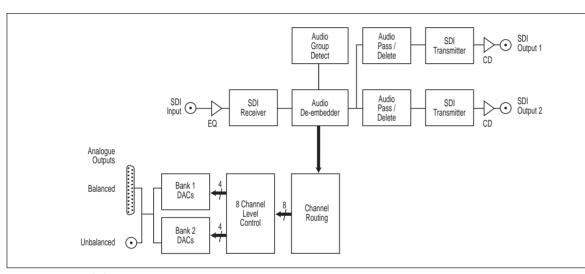




Category: 3G/HD/SD-SDI Video Embedders & De-Embedders. Product Function: De-embeds from SDI stream to 8 analogue outputs. Typical Applications: De-embed audio from live HD football feed to provide multilanguage radio commentaries, de-embed audio to pass to analogue speaker system. Features: Balanced & unbalanced analogue outputs, independent output level controls, 2 x independent SDI outputs, Ethernet or front panel control & configuration. The RB-VHDMA8 is an 8 channel analogue de-embedder contained in a single 19-inch rack unit. The unit can selectively deembed up to 8 channels within any audio group of an SDI video signal, to any of the analogue outputs. After which, the video becomes two independent paths, where the audio groups can be selectively deleted or passed through and then sent to the reclocked SDI outputs. The de-embedding channel routing is controlled via the front panel buttons and indicators. There is also LED indication for SDI input status and audio group presence.

The unit can be remote controlled via Ethernet or serial port connections using the Sonifex SCi software.

It has a triple rate SDI receiver with automatic input rate detection and equalisation along with two re-clocked and individually buffered SDI outputs. It supports the full range of



RB-VHDMA8 System Block Diagram.

single link 3G, HD and SD standards from NTSC and PAL up to 1080p 60Hz. There is independent level control for each analogue output channel, which can be adjusted from -24dB through to +24dB in 0.5dB steps.

The analogue outputs have three full-scale gain settings which can be set via jumpers inside the unit. Allowable settings are +12dBu, +18dBu and +24dBu reference FSD.

The balanced and unbalanced output connections are paralleled, allowing one type to be used per output.

Specification For RB-VHDMA8

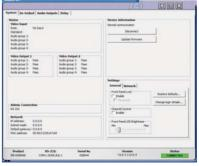
Audio Specification	
Front Panel Controls &	ndicators
De-embed Bank Select:	Bank 1 or 2
Bank Channel Select:	Channels 1,2,3 or 4
Group Select:	Groups 1,2,3 or 4
Group Channel Select:	Group channels 1,2,3 or 4
Status:	1 x SDI input status LED 2 x SDI output LEDs 4 x Audio group status LEDs
Audio Specifications	
Max Output Level:	+24dBu (balanced)
Output Impedance:	<50Ω (balanced)
Gain Range:	12dBu, 18dBu or 24dBu ref FSD (jumper selectable)

Better than -106dB (RMS A-weighted at 24-bit, balanced)	
Better than -85dB THD+N at 1kHz (balanced)	
3G/HD/SD: 1.1 ms	
8 output channels via BNC (unbalanced) or D-type socket (balanced)	
8 x BNC	
2 x 25-way D-type	
Universal filtered IEC, continuously rated 85-264VAC @47-63Hz, fused, max 14W	
3G/HD/SD-SDI De-embedder, 8 channel analogue outputs	

SCi Audio Output Levels Page.



SCi Delay Page.



SCi System Page.



RB-VHEMA8 3G/HD/SD-SDI Embedder, 8 Channel Analogue Inputs



Category: 3G/HD/SD-SDI Video Embedders & De-Embedders. Product Function: Embeds 8 analogue inputs to 2 x SDI streams. Typical Applications: Embed different language commentaries to live HD football feed, embed remixed 5.1 + stereo music onto HD concert footage.

Features: Balanced & unbalanced analogue inputs, independent input level controls, 2 x independent SDI outputs, Ethernet or front panel control & configuration. The RB-VHEMA8 is an 8 channel analogue embedder contained in a single 19-inch rack unit. The unit can selectively embed up to 8 analogue channels onto either of the two output video paths which are sent to the re-clocked SDI outputs. It also has the capability to allow audio groups to be deleted or passed through on each of the two video paths prior to the embedding process. The embedding channel routing is controlled via the front panel buttons and indicators. There is also LED indication for SDI input status and audio group presence.

The unit can be remote controlled via Ethernet or serial port connections using the Sonifex SCi software.

It has a triple rate SDI receiver with automatic input rate detection and equalisation along with two re-clocked and individually buffered SDI outputs. It supports the full range of single link 3G, SD





and HD standards from NTSC and PAL up to 1080p 60Hz.

There is independent level control for each analogue input channel, which can be adjusted from -24dB through to +24dB in 0.5dB steps. The analogue inputs have three full-scale gain settings which can be set via jumpers situated inside the unit. Allowable settings are +12dBu, +18dBu and +24dBu for FSD.

The balanced and unbalanced input connections are paralleled, allowing one type to be used per input.

Specification For RB-VHEMA8

Audio Specification	
Front Panel Controls & I	ndicators
Embed Bank Select:	Bank 1 or 2
Bank Channel Select:	Channels 1, 2, 3 or 4
Group Select:	Groups 1, 2, 3 or 4
Group Channel Select:	Group channels 1,2,3 or 4
Status:	1 x SDI input status LED 2 x SDI output LEDs 4 x Audio group status LEDs
Audio Specifications	
Maximum Input Level:	+27dBu (balanced)
Input Impedance:	>10kΩ bridging (balanced)
Input Levels:	+12dBu, +18dBu or +24dBu for FSD (jumper selectable)
Signal to Noise:	Better than -113dBFS (RMS A-weighted at 24-bit, balanced)

Distortion and Noise:	Better than -100dB THD+N at 1kHz (balanced)	
Embed Delay:	SD: 600 us 3G/HD: 300 us	
Connections		
Analogue Audio Inputs:	8 input channels via BNC (unbalanced) or D-type socket (balanced)	
Analogue Audio Connectors:	8 x BNC 2 x 25-way D-type	
Power Supply:	Universal filtered IEC, continuously rated 85-264VAC @47-63Hz, fused, max 18W	
Equipment Type		
RB-VHEMA8	3G/HD/SD-SDI embedder,	

3G/HD/SD-SDI embedder, 8 channel analogue inputs SCi Audio Inputs Page.



SCi Delay Page.



Audio Audio O SDI Output 1 SDI Audio Pass / Group Embedder Transmitter Detect Delete Audio SDI O-SDI Audio SDI Transmitter Output 2 Pass / Delete Receiver Embedder FO Analogue Inputs 0 Bank 1 Balanced ADCs 8 Channel 8 Channel Level Routing Control 4 Bank 2 ADCs L Unbalanced

RB-VHEMA8 System Block Diagram.

SCi Embed Page.



RB-VHCMA4 3G/HD/SD-SDI Embedder & De-Embedder 4 Channel Analogue I/O



Category: 3G/HD/SD-SDI Video Embedders & De-Embedders. Product Function: De-embeds from 1 SDI stream to 4 analogue outputs & embeds 4 analogue inputs to 2 x SDI streams.

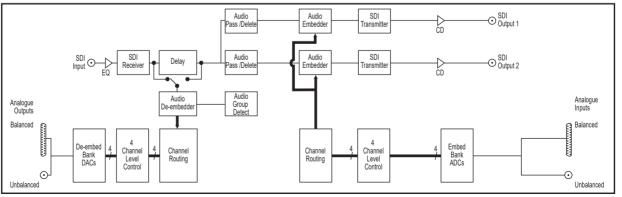
Typical Applications: To add post production audio processes, commentary & sound effects to an HD video feed (De-embed, add effects, re-embed).

Features: Balanced & unbalanced analogue inputs & outputs, independent input & output level controls, 2 x independent SDI outputs, Ethernet or front panel control & configuration. The RB-VHCMA4 is a 4-channel analogue de-embedder and a 4-channel analogue embedder combined into a single 19-inch rack unit. The unit can selectively deembed up to 4 channels within any audio group of an SDI video signal, to any of the analogue outputs. After which, the video becomes two independent paths where the audio groups can be selectively deleted or passed through. The unit then embeds any of the 4 analogue input channels to available groups within each of the two video paths, which are then sent to the reclocked SDI outputs. The de-embedding and embedding channel routing is controlled via the front panel buttons and indicators. There is also LED indication for SDI input status and audio group presence.

The unit can be remote controlled via Ethernet or serial port connections using the Sonifex SCi software.

It has a triple rate SDI receiver with automatic input rate detection and equalisation along with two re-clocked and individually buffered SDI outputs. It supports the full range of single link 3G, SD and HD standards from NTSC and PAL up to 1080p 60Hz. There is independent level control for each analogue input and output channel, which can be adjusted from -24dB through to +24dB in 0.5dB steps. The analogue outputs have three full-scale gain settings which can be set via jumpers situated inside the unit. Allowable settings are +12dBu, +18dBu and +24dBu reference FSD Similarly, the analogue inputs full-scale gain settings can be set via jumpers inside the unit. Allowable settings are +12dBu, +18dBu and +24dBu for FSD

The balanced and unbalanced connections are paralleled, allowing one type to be used per input or output.



RB-VHCMA4 System Block Diagram.



Specification For RB-VHCMA4

Front Panel Controls & Indicators

Bank Select:	De-embed bank or embed bank	
Bank Channel Select:	Channels 1,2,3 or 4	
Group Select:	Groups 1,2,3 or 4	
Group Channel Select:	Group channels 1,2,3 or 4	
Status:	1 x SDI input status LED 2 x SDI output LEDs 4 x Audio group status LEDs	
Audio Specificatio	ns	
Analogue Inputs Maximum Input Level:	+27dBu (balanced)	
Input Impedance:	>10k Ω bridging (balanced)	
Input Levels:	+12dBu, +18dBu or +24dBu for FSD (jumper selectable)	
Signal to Noise:	Better than -113dBFS (RMS A-weighted at 24-bit, balanced)	
Distortion and Impedance:	Better than -100dB THD+N at 1kHz (balanced)	
Analogue Outputs	•	
Max Output Level:	+24dBu (balanced)	

Output Impedance:	<50Ω (balanced)
Gain Range:	12dBu, 18dBu or 24dBu ref FSD (jumper selectable)
Signal to Noise:	Better than -106dB (RMS A-weighted at 24-bit, balanced)
Distortion and Noise:	Better than -85dB THD+N at 1kHz (balanced)
De-embed Delay:	3G/HD/SD: 1.1 ms
Embed Delay:	SD: 600 us 3G/HD: 300 us
Connections	
Analogue Audio Inputs:	4 input channels via BNC (unbalanced) or D-type (balanced)
Analogue Audio Outputs:	4 output channels via BNC (unbalanced or D-type (balanced)
Analogue Audio Connectors:	8 x BNC 2 x 25-way D-type socket
Power Supply:	Universal filtered IEC, continuously rated 85-264VAC @47-63Hz, fused, max 16W
Equipment Type	
RB-VHCMA4	3G/HD/SD-SDI embedder & de-embedder, 4 channel analogue I/O

Valeo Input		Device Information Terms consumption	
Kele: Ini Irput Dardardi		Durved	i i
Auto prog 1: Auto prog 2: Auto prog 3:		Caulate Pressure	1
Auto prop 4			
Voles Delged 1 Auto grap 1: Pee Auto grap 2: Pee Auto grap 3: Pee Auto grap 4: Pee	Voleo Gutpet J Acdo prop 1: Pare Acdo prop 2: Pare Acdo prop 2: Pare Acdo prop 3: Pare Acdo prop 4: Pare		
		Settings	
		General Betwork	
		FortParelLok	Notice Adults.
		L'Assessed	Owner lage in talk
Admin. Connection 10-222		(Denel Center	
Refuerch .		l" truble	
Patiene 5555 Merel make 5555		front Famil UD Implement	
Orfe-H primer 0.0.0.0			
HAC address: 00.50-Ch15	ALC: NOT	III and a state of the state of	

Andre George 1 Dentitioners for entrabling in Group 1. SP Briterie entries Dentities Theorem (Detent fame) 1	Andre Group 2 Solet saure for entending to Group 2 C Detend andre Saures: [Detend famil]	Auto Group Debits Select auto groups to debite prior 1 The anticality process. C Orag 1 C Orag 2 D Orag 3 C Orag 4
		50 24 88 Ibalis 24 61 anteolog tr 10 1° Ibalis
Andre Group 3 Detect waves for ministring to Group 3 I' Bried works Starraw (Dried Start 3)	Ando Songe I Solot mure for entending to Songe 4. (* Indeender Sause: Entend Sect 1	Ended Search Option Taking organization of another the proved is not adultat. In thermal control mode with OP Ender

SCi System Page.

SCi Embed Page.



RB-VHCMD16 3G/HD/SD-SDI Embedder & De-Embedder 16 Channel Digital I/O



Category: 3G/HD/SD-SDI Video Embedders & De-Embedders. Product Function: De-embeds from 1 SDI stream to 16 digital outputs & embeds 16 digital inputs to 2 x SDI streams. Typical Applications: To add post production audio processes, commentary & sound effects to an HD video feed (De-embed, add effects, re-embed).

Features: Selectable unbalanced or balanced digital inputs & outputs, independent input & output level controls, 2 x independent SDI outputs, Ethernet or front panel control & configuration. The RB-VHCMD16 is a 16-channel deembedder and 16 channel embedder combined into a single 19-inch rack unit. The unit can selectively de-embed any channel within any audio group of an SDI video signal, to any of the digital outputs. After which, the video becomes two independent paths where the audio groups can be selectively deleted or passed through. The unit then embeds any of the digital input channels to available groups within each of the two video paths, which are then sent to the re-clocked SDI outputs. The de-embedding and embedding channel routing is controlled via the front panel buttons and indicators. There is also LED indication for SDI input status and audio group presence.

The unit can be remote controlled via Ethernet or serial port connections using the Sonifex SCi software.

It has a triple rate SDI receiver with automatic input rate detection and equalisation along with two re-clocked and individually buffered SDI outputs. It supports the full range of single link 3G, HD and SD standards from NTSC and PAL up to 1080p 60Hz.



Each digital input is normally sample rate converted to 48kHz before embedding, so that it is synchronous to the video input, though sample rate conversion can be bypassed on a per input basis allowing SMPTE-337M data to be embedded. All

	Antin Inputs Audio Dutputs D		
Carled Back 1	Ended Bank 7	Exclud Bank 3	Tribed Bank 4
-			1.04
21 11 11			
21111		2	
			.0000

4			4
4	W	4	
"00000000	° 00 00 00 00	000000000	100000000
MC Duable	MC Dualtie	SRC Deable	MC Deallie
E Seport 1	C best 1	T Pent 1	C Panel 1
IT REALL	17.3964.2	F Sport 2	1" 19472
Terminalism	Termination	Termination	Termination
an cur	Stat Citt	State City	9941 6.0 C 10
trad I	and I	Inst 2	2011
#.N C.18	4.75	9.75 17.14	978 C 18

SCi Audio Inputs Page.

SCi De-Embed Page.

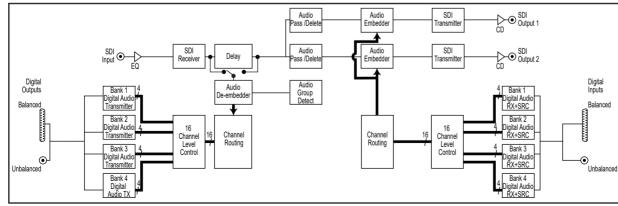
0.5dB steps.

De embed Bank 1 Select group surrest de embedding to find

Select group searces it

2 bet mate

2 Bart math



digital outputs are output at 48kHz,

synchronous to the video input. There

digital input and output channel, which

can be adjusted from -24dB to +24dB in

belef proprources if do-webecting to have \$2 best made

Select group searces & do write-blins to fact.

Q fait mate

Sector In

Version

is independent level control for each

The digital audio I/O connections are transformer-coupled balanced line interfaces and can be configured to be either 75ohm (AES 3ID) or 110ohm (AES 3) impedance through either a BNC or D-type connector. These connections are paralleled, allowing one type to be used per input or output.

Audio Group 1 Select accore for motivating to longe 1. SP Detect analog Janeire: [Detect Tank 1	Aude Group 2 Select source for excluding to Droup 2. C Detect analy Secure: [Detect Set 1	Audia Genup Debete Select auto groups to debete pro The entrolling process. F Group 1 F Group 1 F Group 1 F Group 1 F Group 4
		50 34 58 Duble 2+tot extending in 30 □ Duble
Andre Group 3 Taket source for entending to Group 3. In these levels. Jacobs: [Detend famil:]	Adde Group 4 Selet ware for exheding to Deap 4 I' folied water Jacobs: [OtherState 3]	
Product \$5.222	tool to	an Malas

SCi Embed & SDI Output Page.

Specification For RB-VHCMD16

Front Panel Controls & Indicators

luicators
Bank 1, 2, 3 or 4
Channels 1,2,3 or 4
De-embed or embed
Groups 1,2,3 or 4
Group channels 1,2,3 or 4
1 x SDI input status LED 2 x SDI output LEDs 4 x Audio group status LEDs
48kHz
32-192kHz, sample rate converted to 48kHz
110Ω or 75Ω (jumper selectable)
Balanced: 3Vp-p +/- 20% Unbalanced: 2Vp-p +/- 20%
138dB
<-137dB THD+N at 997Hz, ref 0dBFS
3G/HD/SD: 330 us
192 kHz: 1.3 ms 96 kHz: 1.83 ms 48 kHz: 2.9 ms
SD: 600 us + SRC Input Delay 3G/HD: 300 us + SRC Input Delay
16 outputs via 8 BNCs (AES 3ID) or D-type (AES/EBU)
16 inputs via 8 BNCs (AES 3ID) or D-type (AES/EBU)
16 x BNC 2 x 25-way D-type socket
Universal filtered IEC, continuously rated 85-264VAC @47-63Hz, fused, max 13W
3G/HD/SD-SDI embedder & de-

RB-VHCMD16 System Block Diagram.



RB-VHEDD8 3G/HD/SD-SDI De-Embedder, Dolby® E Encoder & Re-Embedder



Category: 3G/HD/SD-SDI Video De-Embedders & Re-Embedders With Dolby Encode/Decode.

Product Function: De-embeds from 1 x SDI stream, Dolby E Encode process using de-embedded channels or 8 digital audio inputs, re-embeds any audio or Dolby encoded channels to 2 x SDI streams. **Typical Applications:** To embed audio in Dolby E encoded format into 2 x SDI streams.

Features: 8 x balanced or unbalanced digital audio inputs, independent input level controls, 2 x independent SDI outputs, Dolby E bitstream output, 8 programmable GPIOs, metadata input, Ethernet or front panel control & configuration. The RB-VHEDD8 is an SDI audio de-embedder and re-embedder with Dolby[®] E Encoding capabilities. The unit de-embeds 16 channels of audio from the SDI input and these, together with the external digital audio inputs via the BNC or D-type connectors, are passed to the Dolby[®] Encoder. Dolby E encodes up to 8 channels of audio into two channels of an AES/EBU digital audio stream which are then embedded onto any of the available groups within each of the two SDI output paths. The outputs from the de-embedder can also be re-embedded into the SDI outputs, along with the encoder inputs. The encoded Dolby E bitstream is also available via a dedicated rear panel output.

The unit has a triple rate SDI receiver with automatic input rate detection and equalisation along with two re-clocked and individually buffered SDI outputs which can be configured independently. It supports the full range of single link 3G, HD and SD standards from NTSC and PAL up to 1080p 60Hz.

The unit maintains lip-sync through the encode process by delaying the video, embedded audio and any other ancillary



data, including embedded audio, to match the encoding latency. There is minor adjustment of this delay, to allow for errors further up or down the processing chain.

The encoding process metadata can be selected from either the external 9-pin D-type, from metadata embedded into the vertical blanking area of the video input (SMPTE 2020), or by internal settings.

The unit is controlled locally through the front panel display and remotely via an Ethernet connection, using the Sonifex SCi software. The embedding channel routing is controlled using these methods also.

Each digital input channel has independent level control, with adjustment from -24dB to +24dB in 0.5dB steps. The digital audio I/O connections are transformercoupled balanced line interfaces and can be configured to be 75Ω (AES 3ID) or 110Ω (AES3) impedance through BNC or D-type connectors respectively. These connections

Estennal Supuls Englis Chains the SEC on the Test Interryces.	External U/O Salect the sta correction	enderil for and		
CHUD IT SRC Builded	940	25.544		
DUN C SCould	Ordine .	11.044	-	
Select if the input is synchronous to the value. The allows them to be embedded.	ORB	71044	•	
Online IT Syndromae	0118	1204	-	
DOTE F Systemas	Del Gal	75.044		

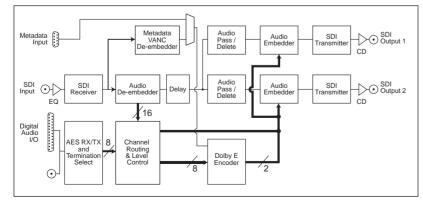
SCi Audio I/O Page.

are paralleled, allowing one type to be used per input or output.

8 GPIs and 8 GPOs are available on a 25 way D-type socket, whose function can be programmed using the menu, e.g. alarm outputs for loss of input or encoder errors.

Specification For RB-VHEDD8

openneation	
SDI Input:	1 x BNC, 3G/HD/SD-SDI
SDI Outputs:	2 x BNC, 3G/HD/SD-SDI, re-clocked
Impedance:	75Ω



Cantoni December External Audio 1/0 Level G al Piotadata Heliadata States Heliadata Coel d			System Control Protect
Deby & Housing (*) Prop. Fannar (*) Instantion (*) Instanti (*) Instantion (*) Instantion (*) Instantion (*) Instantion	Selectioned across for repla Dannel 2: 11aft Oarnel 2: 18gin Oarnel 3: 10anter	render ₽ tot. typic Oit22 Terretexter (2,1)	Fragment Framesco Billionell Camman Framesco
n Person	Dannel 4: 124 Dannel 5: 1249 San Dannel 5: 1249 San Dannel 7: 2549 Dannel 7: 2549	W EAL STAF DILL.	Hogen Deing 1 Oktobe UR Die URbeiten Une Ho
			RF Red Contex Summer Delity S DC Film Langest
1(7/17 Secial In. 103, 104-13, 101 015121	110124-011	LAS Kolas	Pro 15-07

SCi Encoder Control Page.

Output Alignment Jitter:	<0.2UI (3G <0.3UI)
Output Level:	800mV ±10%
Return Loss:	<15dB at 1500MHz
SDI Supported Standards:	270Mbps, SMPTE-259M-C (SD) 1.485 or 1.4835Gbps, SMPTE-292M (HD) 2.97 or 2.967Gbps, SMPTE-424M (3G), SMPTE-425M-A
Supported Video Formats:	525/59.94 (SMPTE-125M) 625/50 (ITU-R BT.656) 720p/23.98, 24, 25, 29.97, 30, 50, 59.94, 60 (SMPTE-296M) 1035i/59.94, 60 (SMPTE-296M) 1080i/50, 59.94, 60 (SMPTE-274M) 1080p/23.98, 24, 25, 50, 59.94, 60 (SMPTE-274M) 1080p5/23.98, 24, 25, 29.97, 30 (RP-211) 1080i/50 (SMPTE-295M) 1080p/50 (SMPTE-295M)
Embedded Audio:	24-bit, 48kHz synchronous SMPTE-272M-C & SMPTE-299M
Metadata:	SMPTE-2020M SMPTE-RDD06, 9-Pin D-type socket
Delay Specification	
Video Delay:	1 frame when frame rate <= 30 fps, 2 frames when frame rate > 30 fps.
Adjustment:	±10 ms.
Audio Specifications	
Sample Rate:	48kHz for output
Input Sample Rates:	CH1/2 & CH3/4: 32-192kHz CH5/6 & CH7/8: 32-48kHz
I/O Impedance:	75Ω/110Ω selectable
Signal Level (Un-terminated):	Unbalanced: 1Vp-p ±20% Balanced: 6.6Vp-p ±20%

ates 91	2	13	
stem Emland Control	Exceder External Audio 1/0	Level Castrol Remates	
	ta Hetadata Status Hetad	into Configo	
Professional Historiata			Configurations
hogan Carlip	1.1+2 +		Select a config to load from, or save to
Pare fals:	25.3125.9+5s +		(Hetadata Carifg 1 💽
MONH:	214		
Communer Heladala			
Program 1 - 5.1 Progra	em 2 - Steren		
Program Text:	Program (
Delightmetation	0.0 .	T Auto Productors Information	
Cherrel Hubri	321.CA.S.SR) .		
Ut Danel	p .		
Bistow Hule:	Curgitete Harr		
Line Made Profile:	Carghite Harr • File, Standard •	9 Extended Biotean Information	101
Af Hude Profile:	Pin, Stanlard .	Preferred Dovrmis:	1482 <u>*</u>
Center Dovretis Lanet	- mail	UL/RIS Camber Downwise Levels	4448
Renard Desires Lovel	-11.4 +	USAIt Demond Docestin Level.	100 -
Delty Samuel Pieles	Pert Delty Surround	La,Ro Center Doormis Level:	-55.00 .
DCFilter: SP	Pert Dates Surnard	Laffar Surround Downess Lavals	10.00
Loopen/Net: 9	Samural Phase Staffs 9 Samural 388 Atten: 17	Dolby Surround D1 Moder	Part Dollar Surround EX
Product	TOP/IP Se	rial No. Fermusire	Malan
		24021 214120.0111	

SCi Encoder Internal Metadata Page.

Digital Audio I/O: Inputs:	8 x digital audio input channels via 4 x BNCs or 25 way D-type socket(AES3)	
Outputs:	2 output channels via 1 x BNC or 25 way D-type socket (AES3)	
Digital Audio Connectors:	5 x BNC 1 x 25-way D-type socket	
LTC Input:	1 x BNC (not used)	
Operational Control		
Display:	Vacuum fluorescent display	
System Navigation:	Rotary selector with integral push- switch	
Additional Connection	ons	
Ethernet Port:	10/100Mbps, RJ-45	
Remote Input/Output Port:	25-way 'D'-type socket	
Power Supply:	Universal filtered IEC, continuously rated 85-264VAC @47-63Hz, fused	
Fuse Rating:	Anti-surge fuse 2A 20 x 5mm	
Physical Specificatio	ns	
Dimensions (Raw):	48cm (W) x 15.8cm (D*)x 4.2cm (H) 19" (W) x 6.2 " (D*) x 1.7" (H) (1U)	
Dimensions (Boxed):	59cm (W) x 27.5cm (D) x 11cm (H) 23.2" (W) x 10.8" (D) x 4.3" (H)	
Weight:	Nett: 1.8kg Gross: 2.3kg Nett: 4.0lb Gross: 5.1lb	
* Note that this prod	uct is deeper than standard Redboxes	
Equipment Type		
RB-VHEDD8	3G/HD/SD-SDI Dolby® E encoder & embedder	
Accessories		
RB-RK3:	1U Rear panel rack kit for large Redboxes	



RB-VHDDD8 3G/HD/SD-SDI De-Embedder Dolby® E & Dolby Digital Decoder & Re-Embedder





Category: 3G/HD/SD-SDI Video De-Embedders & Re-Embedders With Dolby Encode/Decode.

Product Function: De-embeds 16 channels from 1 x SDI stream, decodes any embedded Dolby E or D audio, outputs audio to 12 channels and reembeds to 2 x SDI streams.

Typical Applications: To de-embed audio in Dolby E encoded format from an SDI stream and re-embed into 2 x SDI streams. Features: 12 x balanced or unbalanced digital audio outputs, independent output level controls, 2 x independent SDI outputs, Dolby E bitstream output, 8 programmable GPIOs, metadata output, Ethernet or front panel control & configuration. The RB-VHDDD8 is an SDI audio de-embedder and re-embedder with Dolby E & Dolby Digital Decoding capabilities. It de-embeds all 16 available audio inputs and decodes a selected Dolby E or Dolby Digital bitstream embedded in the SDI input. The outputs from the decoder and the de-embedder can then be re-embedded onto either of the two SDI outputs and also transmitted on BNCs or D-types. The encoded Dolby bitstream is also available via a dedicated output on the rear panel.

The unit has a triple rate SDI receiver with automatic input rate detection and equalisation along with two re-clocked and individually buffered SDI outputs which are configured independently. It supports the full range of single link 3G, HD and SD standards from NTSC and PAL up to 1080p 60Hz. The decoder metadata output is transmitted using RS-485 via the external 9-pin D-type and can also be embedded into the vertical blanking space (SMPTE-2020) onto either of the two SDI outputs.The unit is controlled locally through the front panel display but can be remote controlled via an Ethernet

Audio & Video Interfaces - Video Embedders & De-Embedders With Dolbv[®] Decoder

maths proven to deterin over to

-

F Grag 1 F Grag 1 F Grag 3 F Grag 3

10 24 88

T Property

T train

then it Desenanting Address

Own in Desember 1973, Subject

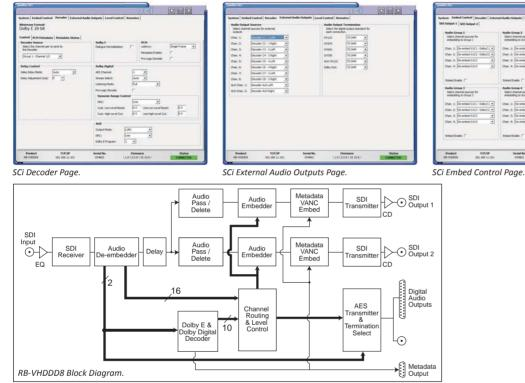
Own. 3 De enter 11

Our, 4 Devented 11

Our 2 Dente

Own 3 De ert

Serial Bo 034062



connection using the Sonifex SCi software, through which metadata can also be viewed.

The unit maintains lip-sync through the decode process by delaying the video, embedded audio and any other ancillary data to match the decoding latency. There is minor adjustment of this delay, to allow for errors up or down the processing chain.

Each digital output channel has independent level control which can be adjusted from -24dB through to +24dB in 0.5dB steps.

The digital audio output connections are transformer-coupled balanced line interfaces and can be configured to be either 75Ω (AES 3ID) or 110Ω (AES 3) output impedance through either a BNC or via the D-type connector. These output connections are paralleled, allowing one type to be used per output.

8 GPIs and 8 GPOs are available on a 25 way D-type socket whose function can be programmed using the menu, e.g. alarm outputs for loss of input or decoder errors.

Specification For RB-VHDDD8 SDI Specification

and a long

Own to E

10P/9P

SDI Input:	1 x BNC, 3G/HD/SD-SDI
SDI Outputs:	2 x BNC, 3G/HD/SD-SDI, re-clocked
Impedance:	75Ω
Output Alignment Jitter:	<0.2UI (3G <0.3UI)
Output Level:	800mV ±10%
Return Loss:	<15dB at 1500MHz
SDI Supported Standards:	270Mbps, SMPTE-259M-C (SD) 1.485 or 1.4835Gbps, SMPTE-292M (HD) 2.97 or 2.967Gbps, SMPTE-424M (3G), SMPTE-425M-A
Supported Video Formats:	525/59.94 (SMPTE-125M) 625/50 (ITU-R BT.656) 720p/23.98, 24, 25, 29.97, 30, 50,

	59.94, 60 (SMPTE-296M) 1035/59.94, 60 (SMPTE-260M) 1080i/50, 59.94, 60 (SMPTE-274M) 1080p/23.98, 24, 25, 50, 59.94, 60 (SMPTE-274M) 1080p5/23.98, 24, 25, 29.97, 30 (RP-211) 1080i/50 (SMPTE-295M) 1080p/50 (SMPTE-295M)
Embedded Audio:	24-bit, 48kHz synchronous SMPTE-272M-C and SMPTE-299M
Metadata:	SMPTE-2020M SMPTE-RDD06, 9-Pin D-type
Delay Specification	
Video Delay:	1 frame when frame rate <= 30 fps, 2 frames when frame rate > 30 fps.
Adjustment:	±10 ms.
Audio Specifications	
Output Sample Rate:	48kHz
Output Impedance:	75Ω/110Ω selectable
Signal Level (Un-terminated):	Unbalanced: 1Vp-p +/- 20% Balanced: 6.4Vp-p +/- 20%
Digital Audio Outputs:	12 output channels via 6 x BNC or 25 way D-type socket (AES3)
Digital Audio Connectors:	6 x BNC 1x 25-way D-type socket
Operational Control	
Display:	Vacuum fluorescent display
System Navigation:	Rotary selector with integral push- switch
Additional Conection	s
Ethernet Port:	10/100Mbps, RJ-45
Remote Input/Output Port:	25-way 'D'-type socket
Power Supply:	Universal filtered IEC, continuously rated 85-264VAC @47-63Hz, fused
Fuse Rating:	Anti-surge fuse 2A 20 x 5mm
Physical Specification	S
Dimensions (Raw):	48cm (W) x 15.8cm (D*)x 4.2cm (H) 19" (W) x 6.2" (D*) x 1.7" (H) (1U)
Dimensions (Boxed):	59cm (W) x 27.5cm (D) x 11cm (H) 23.2" (W) x 10.8" (D) x 4.3" (H)
Weight:	Nett: 1.8kgGross: 2.3kgNett: 4.0lbGross: 5.1lb
* Note that this produ	ct is deeper than standard Redboxes
Equipment Type	
RB-VHDDD8	3G/HD/SD-SDI Dolby® E & Dolby Digital decoder & de-embedder
Accessories	
RB-RK3:	1U Rear panel rack kit for large Redboxes

59.94, 60 (SMPTE-296M)



UK Office:

Sonifex Ltd 61 Station Road, Irthlingborough, Northants, NN9 5QE, UK Tel: +44 (0) 1933 650700 Fax: +44 (0) 1933 650726 Email: sales@sonifex.co.uk

Australian Office:

Sonifex Pty Ltd 12/6 Leighton Place, Hornsby NSW 2077, Australia Tel: +61 (2) 9987 0499 Fax: +61 (2) 9476 4950 Email: sales@sonifex.com.au